





DALTON-WHITFIELD REGIONAL SOLID WASTE MANAGEMENT AUTHORITY AGENDA

FEBRUARY 20, 2023 4:00 PM DALTON CITY HALL -2ND FLOOR – WEST CONFERENCE ROOM, 300 WAUGH STREET, DALTON, GEORGIA

- I. Approval of Agenda
- II. Public Commentary

III. AUTHORITY ORGANIZATIONAL ACTIONS

- A. Appointments & Elections for 2023
 - 1. Chairperson
 - 2. Vice-Chairperson
 - 3. Attorney
 - 4. Auditor
 - 5. Executive Director
 - 6. Secretary Treasure
 - 7. Citizen at Large Board Member

IV. OLD BUSINESS

A. Approval of Minutes – December 19, 2022

V. NEW BUSINESS

A. Financial & Operational Reports

- 1. Status of Accounts December 2022, January 2023
- 2. Rainfall Report
- 3. Carpet Capital 10 Miler
- 4. MRF Elevated Sort Line Design/Build Approval
- 5. MRF Fork-Truck Purchase

B. Construction / Special Project Report

- 1. Phase 6 Cell 6 MSW Landfill Construction Update
- 2. MRF Permit Major Modification (Sort Line / 5-year update)
- 3. Balefill Expansion Update
- 4. MRF Water Line Project

DALTON-WHITFIELD REGIONAL SOLID WASTE MANAGEMENT AUTHORITY P.O. BOX 1205 DALTON, GA 30722-1205 TELEPHONE 706/277-2545 FAX 706/277-2546

C. Recycling / Other Reports

- 1. MRF Report 2022, January 2023
- 2. Target Recycling Program Update
- 3. Recovered Materials Markets
- 4. School Recycling Report December, January
- 5. Curbside Recycling Report City of Dalton January
- 6. Communication, Education, Marketing Report 2022
- 7. Convenience Center Recycling
- 8. Other

D. Executive Session – Litigation Update

VI. Adjourn

DALTON-WHITFIELD REGIONAL SOLID WASTE MANAGEMENT AUTHORITY P.O. BOX 1205 DALTON, GA 30722-1205 TELEPHONE 706/277-2545 FAX 706/277-2546







Dalton-Whitfield Regional Solid Waste Management Authority

MINUTES FROM MEETING HELD December 19, 2022

Tyree Goodlett called the meeting to order at 4:00 p.m.

Members present – David Pennington, Jevin Jensen, Greg Jones and Benny Dunn Others present are listed below:

Rob Estes – Estes and Walcott Henry Tharpe – Sponcler & Tharpe Staff – Dirk Verhoeff, Seth Lassitter, Michael Foxx and Amy Hartline

I. Approval of Agenda

Members received and reviewed written copies of the December 19, 2022 agenda. The agenda was approved unanimously as follows:

MOTION: Dunn SECOND: Jensen

II. Public Commentary

There was no public commentary.

III. OLD BUSINESS

A. Approval of Minutes – November 21, 2022

Members received and reviewed written copies of the minutes from the November 21, 2022 meeting. The minutes were approved unanimously as follows:

MOTION: Pennington **SECOND**: Dunn

IV. NEW BUSINESS

A. Financial & Operational Reports

1. Status of Accounts – November 2022

Dirk Verhoeff reviewed the status of accounts for November. All revenue line items were above budget with the exception of Landfill Gas Revenue. Dirk informed the board that he had to make a line item adjustment from contingency to wages (bonus) for the \$1,000 per employee bonus that was approved by the Board. Dirk also mentioned that a line-item adjustment was made for the credit card and bank fee line item. There is an approximate 2% fee on credit card transactions. Finally, Dirk informed the Board that a second line-item adjustment was made to the gasoline/fuel budget.

2. Rainfall Report

Dirk Verhoeff reviewed the rainfall data through December 15, 2022. Dirk reported that the landfill received 110% of normal rainfall in November and is currently at 85% of normal for December.

3. 2023 Budget and Fee Schedule

Dirk presented the 2023 budget for the third time and highlighted some of the changes made since the last reading. Dirk informed the Board that the \$500,000 budgeted for the MRF elevated sort line was moved from the Development budget to Capital Outlay in the primary operations budget. There were some discussions about the proposed elevated sort line. Total budgeted revenues are up 12% from 2022 due to an increase in rates as well as an increase in investment income. Total budgeted landfill operations expenditures, not including equipment purchases, are up 1% compared to 2022. Dirk stated that the budget included four additional positions and a 5% cost of living increase. The fee schedule presented is unchanged from the current 2022 fee schedule.

Members received and reviewed written copies of the 2023 Rate Schedule and Budget. The Rate Schedule and Budget was approved unanimously as follows:

MOTION: Pennington SECOND: Jones

4. EPD Grant Award

Dirk Verhoeff informed the Board that the DWSWA was awarded a Recycling, Waste Reduction, and Diversion Grant from the Environmental Protection Division of the Department of Natural Resources in the amount of \$90,000. The grant will be used to offset the cost of installing an elevated sort line at the Materials Recovery Facility (MRF) located at the Old Dixie Hwy. Landfill.

5. EPD Inspection Results

Seth Lassitter updated the Board on the latest Georgia EPD Solid Waste inspection on the three (3) active permits and once closed permit. Seth reported that the MRF received a score of 100, the Balefill received a score of 100 and the MSW landfill received a score of 95. The MSW Landfill was deducted 5 points for litter control. Seth explained that our active working face is currently located at on top at a high elevation and with recent high winds, there was some blown litter that had not yet been picked up. The closed Westside Landfill received a score of 100.

6. Out-of-County Moratorium Extension

Dirk Verhoeff reminded the Board that the out-of-county moratorium expires on December 31, 2022. Dirk informed the Board that the moratorium has resulted in a tonnage decrease of approximately 20% to 25%. Dirk recommended that the moratorium be extended through June 30, 2023 to allow the preservation of air space in the MSW landfill while the new cell is being constructed and while the Balefill expansions is being permitted.

B. Construction / Special Project Report

1. Cell 6 Construction Update

Seth Lassitter updated the Board on the updated schedule on cell construction. Seth stated that most of the Cell 6A subgrade is complete and ready for certification. In addition, all new methane and ground water monitoring wells have been installed except for the concrete pads for each well. Round one of five base line ground water testing has been completed. Rain continues to hinder progress on the new cell construction.

C. Recycling / Other Reports

The board reviewed the following reports and heard highlights from each.

- 1. MRF Report
- 2. Target Recycling Program Update
- 3. Recovered Materials Markets
- 4. School Recycling Report
- 5. Curbside Recycling Report City of Dalton
- 6. Convenience Center Recycling
- 7. Bring One for the Chipper Live Tree, Carboard & Electronics Recycling
- 8. Holiday Schedule

D. Enter into Executive Session

A motion was made to enter into Executive Session to discuss potential litigation on the following motion:

MOTION: Jones SECOND: Jensen

E. Adjourn from Executive Session – (Litigation)

The Authority adjourned from their Executive Session and returned to their regular meeting on the following motion.

MOTION: Jones SECOND: Jensen

F. Adjourn from Regular Meeting after exiting Executive Session The Authority adjourned from their regular meeting on the following motion:

MOTION: Dunn

The Authority adjourned unanimously.

Tyree Goodlett, Chairman

Dirk Verhoeff, Secretary/Treasurer

Recorded & Approved



FOR 2022 13							
ACCOUNTS FOR: 0050 LANDFILL-ENTERPRISE FUND	ORIGINAL APPROP	TRANFRS/ ADJSTMTS	REVISED BUDGET	YTD ACTUAL	ENCUMBRANCES	AVAILABLE BUDGET	PCT USE/COL
500001 REVENUES							
500001 344200 MRF REVENUES 500001 344250 RECYCLING REVENUE 500001 344300 LFG REVENUE 500001 344400 LANDFILL FESS 500001 344950 CASH (OVER) SHORT 500001 349500 INTEREST INCOME 500001 389000 MISCELLANEOUS REV 500001 392200 PROPERTY SALE (PF	-350,000 -65,000 -105,000 -7,750,000 0 -38,000 -20,000 0	0 0 0 0 0 0 0	-350,000 -65,000 -105,000 -7,750,000 -38,000 -20,000 0	-418,131.55 -90,205.57 .00 -8,591,565.97 -25 -253,216.68 -18,348.98 -787.50	.00 .00 .00 .00 .00 .00 .00 .00	68,131.55 25,205.57 -105,000.00 841,565.97 .25 215,216.68 -1,651.02 787.50	119.5% 138.8% .0%* 110.9% 100.0% 666.4% 91.7%* 100.0%
TOTAL REVENUES	-8,328,000	0	-8,328,000	-9,372,256.50	.00	1,044,256.50	112.5%



FOR 2022 13							
ACCOUNTS FOR: 0050 LANDFILL-ENTERPRISE FUND	ORIGINAL APPROP	TRANFRS/ ADJSTMTS	REVISED BUDGET	YTD ACTUAL	ENCUMBRANCES	AVAILABLE BUDGET	PCT USE/COL
504210 LANDFILL DEVELOPMENT 504210 000610 ENGINEERING	300,000	0	300,000	94,750.94	.00	205,249.06	31.6%
504210 000660 CELL CONSTRUCTION 504210 000690 CONSTRUCTION QA/Q 504210 000760 MATERIALS/CONTRAC 504210 000790 LEACHATE PRE-TREA 504210 001100 UNDERDRAINING	2,020,000 250,000 1,500,000 55,000 5,000	1,465,000 0 0	3,485,000 250,000 1,500,000 55,000 5,000	233,559.91 49,017.72 1,288,183.90 11,231.49 .00	366,740.24 49,208.86 .00 .00 .00	2,884,699.85 151,773.42 211,816.10 43,768.51 5.000.00	17.2% 39.3% 85.9% 20.4% .0%
504210 001110 CLEARING/GRUBBING 504210 521210 PROFESSIONAL - LE 504210 522210 BUILDING REPAIRS 504210 579000 CONTINGENCY	5,000 2,000 375,000 10,000	0 0 0 0	5,000 2,000 375,000 10,000	.00 50.00 .00 .00	.00 .00 .00 .00	5,000.00 1,950.00 375,000.00 10,000.00	.0% 2.5% .0% .0%
TOTAL LANDFILL DEVELOPMENT	4,522,000	1,465,000	5,987,000	1,676,793.96	415,949.10	3,894,256.94	35.0%



FOR 2022 13							
ACCOUNTS FOR: 0050 LANDFILL-ENTERPRISE FUND	ORIGINAL APPROP	TRANFRS/ ADJSTMTS	REVISED BUDGET	YTD ACTUAL	ENCUMBRANCES	AVAILABLE BUDGET	PCT USE/COL
504240 LANDFILL OPERATION							
504240 LANDFILL OPERATION 504240 000120 SAFETY PROGRAMS 504240 000205 DALTON ALLOCATION 504240 000402 REPAIRS - TIRES 504240 000402 REPAIRS - TIRES 504240 000592 TIRE PURCHASES 504240 000592 TIRE PURCHASES 504240 000594 PURCHASES - LT EQ 504240 000760 MATERIALS/CONTRAC 504240 000760 INMATE CONTRACTS 504240 00170 BRUSH GRINDING 504240 00170 RECYCLING FDUCATI 504240 00120 COMMISSIONS 504240 001740 RECYCLING/EDUCATI 504240 001740 RECYCLING EDUCATI 504240 001742 RECYCLING EDUCATI 504240 001740 RECYCLING 504240 01900 LEACHATE TRANSPOR 504240 01900 LEACHATE TRANSPOR 504240 511100 WAGES - PART TIME 504240 511200 GROUP INSURANCE 504240 512100 GROUP INSURAN	$\begin{array}{c} 18,000\\ 40,000\\ 56,578\\ 15,000\\ 3,000\\ 38,000\\ 14,165\\ 105,000\\ 200,000\\ 120,000\\ 120,000\\ 120,000\\ 2,000\\ 00\\ 2,000\\ 74,500\\ 74,500\\ 30,000\\ 45,000\\ 100,000\\ 30,000\\ 45,000\\ 100,000\\ 30,000\\ 45,000\\ 100,000\\ 30,000\\ 45,000\\ 100,000\\ 30,000\\ 45,000\\ 100,000\\ 30,000\\ 100,000\\ 30,000\\ 100,000\\ 30,000\\ 100,000\\ 45,000\\ 60,500\\ 116,000\\ 45,000\\ 60,500\\ 116,000\\ 45,000\\ 60,500\\ 116,000\\ 2,$	$\begin{array}{c} & 0 \\$	$\begin{array}{c} 18,000\\ 40,000\\ 56,578\\ 15,000\\ 3,000\\ 38,000\\ 14,165\\ 105,000\\ 220,000\\ 120,000\\ 120,000\\ 120,000\\ 0\\ 2,000\\ 0\\ 2,000\\ 1,188,000\\ 45,000\\ 1,188,000\\ 45,000\\ 1,600\\ 1,188,000\\ 45,000\\ 1,600\\ 1,188,000\\ 45,000\\ 1,600\\ 1,180,000\\ 45,000\\ 74,500\\ 1,600\\ 1,180,000\\ 45,000\\ 74,500\\ 1,600\\ 1,180,000\\ 45,000\\ 7,500\\ 1,600\\ 1,180,000\\ 45,000\\ 1,180,000\\ 45,000\\ 1,180,000\\ 45,000\\ 1,180,000\\ 45,000\\ 1,180,000\\ 1,180,000\\ 1,180,000\\ 1,180,000\\ 1,180,000\\ 1,180,000\\ 1,180,000\\ 1,180,000\\ 1,180,000\\ 1,180,000\\ 1,180,000\\ 1,180,000\\ 1,180,000\\ 1,180,000\\ 1,100,000\\ 1,180,$	$\begin{array}{c} 13,877.26\\ 38,150.00\\ 56,578.00\\ 13,342.03\\ 2,507.03\\ 37,140.91\\ 3,638.09\\ 42,431.18\\ 212,619.58\\ 114,700.00\\ 89,691.30\\ 0\\ 87,50\\ 191,995.88\\ 44,367.69\\ 39,321.20\\ 6,482.74\\ 39,977.00\\ 1,356.51\\ 1,128,941.55\\ 2,013,245.59\\ 45,221.91\\ 277,962.81\\ 44,000.00\\ 392,493.20\\ 171,581.68\\ 169,008.36\\ 68,546.03\\ 68,546.03\\ 68,546.03\\ 68,546.03\\ 68,546.03\\ 36,579.43\\ 77,004.67\\ 26,310.19\\ 1,547.10\\ 22,232.09\\ .00\\ \end{array}$	$\begin{array}{c} 50.00\\ 900.00\\ .00\\ 254.30\\ .00\\ 200.00\\ .00\\ 14,240.72\\ 698.07\\ .00\\ 578.00\\ .00\\ .00\\ .00\\ .00\\ .00\\ .00\\ .00\\$	$\begin{array}{r} 4,072.74\\ 950.00\\ .00\\ 1,403.67\\ 492.97\\ 659.09\\ 10,526.91\\ 48,328.10\\ 6,682.35\\ 5,300.00\\ 9,730.70\\ 2,000.00\\ -87.50\\ 10,593.12\\ 13,022.31\\ 23,654.39\\ 23,297.36\\ 5,023.00\\ 243.49\\ 59,058.45\\ 77,034.41\\ 16,866.09\\ 16,427.19\\ 59,058.45\\ 77,034.41\\ 16,866.09\\ 16,427.40\\ 10,595.20\\ 5,002.00\\ -3,287.34\\ 611.21\\ 18,451.07\\ 3,901.287\\ 3,901.287\\ 452.90\\ 75,721.33\\ 2,196.45\\ 452.90\\ 767.91\\ 2,500.00\\ \end{array}$	77.4% 97.6% 100.0% 90.6% 83.6% 98.3% 25.7% 54.0% 97.0% 95.6% 90.3% 97.0% 94.8% 80.0% 100.0%* 94.8% 80.0% 68.2% 22.3% 88.8% 84.8% 95.0% 96.3% 72.8% 94.4% 100.0% 86.7% 91.7% 86.2% 97.7%* .0% 104.5% *59.0% 93.1% 92.4% 77.4% 96.7% .0%



FOR 2022 13							
ACCOUNTS FOR: 0050 LANDFILL-ENTERPRISE FUND	ORIGINAL APPROP	TRANFRS/ ADJSTMTS	REVISED BUDGET	YTD ACTUAL	ENCUMBRANCES	AVAILABLE BUDGET	PCT USE/COL
504240 531100 SUPPLIES - GENERA 504240 531110 SUPPLIES - OFFICE 504240 531120 UNIFORMS 504240 531140 SUPPLIES - PARTS 504240 531200 UTILITIES 504240 531270 GASOLINE 504240 531275 DIESEL 504240 531600 SMALL EQUIPMENT <	$11,000\\8,810\\25,000\\190,000\\78,150\\414,000\\0\\670,500\\5,000\\100,000$	0 0 0 148,500 -640,500 0 -98,000	11,0008,81025,000190,00078,150562,500030,0005,0002,000	10,360.63 3,569.98 24,566.48 163,514.62 78,581.07 557,177.31 220.24 5,961.98 1,129.21 .00	363.57 60.96 .00 6,601.47 .00 812.59 .00 .00 .00	275.80 5,179.06 433.52 19,883.91 -431.07 4,510.10 -220.24 24,038.02 3,870.79 2,000.00	97.5% 41.2% 98.3% 89.5% 100.6% 99.2% 100.0%* 19.9% 22.6% .0%
360L LEACHATE TRANSPORT/DISPOSAL							
504240 531200 360L UTILITIES	0	98,400	98,400	76,815.72	.00	21,584.28	78.1%
TOTAL LANDFILL OPERATION	6,552,648	672,500	7,225,148	6,536,878.09	58,175.89	630,094.02	91.3%



FOR 2022 13							
ACCOUNTS FOR: 0050 LANDFILL-ENTERPRISE FUND	ORIGINAL APPROP	TRANFRS/ ADJSTMTS	REVISED BUDGET	YTD ACTUAL	ENCUMBRANCES	AVAILABLE BUDGET	PCT USE/COL
504260 METHANE GAS OPERATIONS							
504260 000610 ENGINEERING 504260 000625 TREATMENT EQUIP M 504260 000690 CONSTRUCTION QA/Q 504260 000760 MATERIALS/CONTRAC 504260 521210 PROFESSIONAL - LE 504260 522320 RENTAL - EQUIPMEN 504260 523100 INSURANCE COMMERC 504260 531200 UTILITIES 504260 579000 CONTINGENCY	8,480 20,000 20,000 3,500 2,000 36,000 20,000 10,000	0 0 -6,000 0 0 16,000 0 -10,000	8,480 20,000 14,000 5,000 3,500 2,000 52,000 20,000 0	7,700.00 14,506.94 .00 2,293.99 .00 106.33 49,233.85 19,192.35 .00	700.00 175.53 .00 .00 .00 .00 .00 .00 .00	80.00 5,317.53 14,000.00 2,706.01 3,500.00 1,893.67 2,766.15 807.65 .00	99.1% 73.4% .0% 45.9% .0% 5.3% 94.7% 96.0% .0%
TOTAL METHANE GAS OPERATIONS	124,980	0	124,980	93,033.46	875.53	31,071.01	75.1%



FOR 2022 13							
ACCOUNTS FOR: 0050 LANDFILL-ENTERPRISE FUND	ORIGINAL APPROP	TRANFRS/ ADJSTMTS	REVISED BUDGET	YTD ACTUAL	ENCUMBRANCES	AVAILABLE BUDGET	PCT USE/COL
504290 LANDFILL CLOSURE							
504290 000570 SEDIMENTATION/ERO 504290 000610 ENGINEERING 504290 000880 GROUNDWATER MONIT 504290 001520 VEG MAINTENANCE 504290 001530 CAP MAINTENANCE 504290 001530 CAP MAINTENANCE 504290 001545 METHANE - O & M 504290 001560 ROAD	5,000 15,000 45,000 5,000 20,000 10,000 20,000	0 0 0 0 0 0 0	5,000 15,000 45,000 5,000 20,000 10,000 20,000	.00 .00 34,844.93 .00 948.14 9,118.80	.00 .00 830.00 .00 .00 .00	5,000.00 15,000.00 9,325.07 5,000.00 20,000.00 9,051.86 10,881.20	.0% .0% 79.3% .0% .0% 9.5% 45.6%
320L CONV CENTER							
504290 531200 320L UTILITIES	0	0	0	1,972.00	.00	-1,972.00	100.0%*
TOTAL LANDFILL CLOSURE	120,000	0	120,000	46,883.87	830.00	72,286.13	39.8%
TOTAL LANDFILL-ENTERPRISE FUND	2,991,628	2,137,500	5,129,128	-1,018,667.12	475,830.52	5,671,964.60	-10.6%
TOTAL REVENUES TOTAL EXPENSES	-8,328,000 11,319,628	0 2,137,500	-8,328,000 13,457,128	-9,372,256.50 8,353,589.38	.00 475,830.52	1,044,256.50 4,627,708.10	



FOR 2023 01							
ACCOUNTS FOR: 0050 LANDFILL-ENTERPRISE FUND	ORIGINAL APPROP	TRANFRS/ ADJSTMTS	REVISED BUDGET	YTD ACTUAL	ENCUMBRANCES	AVAILABLE BUDGET	PCT USE/COL
500001 REVENUES							
500001 344200 MRF REVENUES 500001 344250 RECYCLING REVENUE 500001 344300 LFG REVENUE 500001 344400 LANDFILL FEES 500001 361400 INTEREST INCOME 500001 389000 MISCELLANEOUS REV	-300,000 -50,000 -105,000 -8,170,000 -695,500 -20,000	0 0 0 0 0	-300,000 -50,000 -105,000 -8,170,000 -695,500 -20,000	-10,834.70 -3,308.10 .00 -723,464.35 -36,001.21 -792.58	.00 .00 .00 .00 .00 .00	-289,165.30 -46,691.90 -105,000.00 -7,446,535.65 -659,498.79 -19,207.42	3.6% 6.6% .0% 8.9% 5.2% 4.0%
TOTAL REVENUES	-9,340,500	0	-9,340,500	-774,400.94	.00	-8,566,099.06	8.3%



FOR 2023 01							
ACCOUNTS FOR: 0050 LANDFILL-ENTERPRISE FUND	ORIGINAL APPROP	TRANFRS/ ADJSTMTS	REVISED BUDGET	YTD ACTUAL	ENCUMBRANCES	AVAILABLE BUDGET	PCT USE/COL
504210 LANDFILL DEVELOPMENT 504210 000610 ENGINEERING	250,000	٥	250.000	.00	.00	250,000.00	0%
504210 000660 CELL CONSTRUCTION 504210 000690 CONSTRUCTION QA/Q 504210 000760 MATERIALS/CONTRAC 504210 000790 LEACHATE PRE-TREA	3,049,000 215,000 200,000 40,900	00000	3,049,000 215,000 200,000 40,900	7,810.52 .00 .00 .00	.00 .00 .00 .00	3,041,189.48 215,000.00 200,000.00 40,900.00	- 0% - 3% - 0% - 0% - 0%
504210 001100 UNDERDRAINING 504210 521210 PROFESSIONAL - LE 504210 579000 CONTINGENCY	350,000 2,000 10,000	0 0 0	350,000 2,000 10,000	.00 .00 .00	.00 .00 .00	350,000.00 2,000.00 10,000.00	.0% .0% .0%
TOTAL LANDFILL DEVELOPMENT	4,116,900	0	4,116,900	7,810.52	.00	4,109,089.48	. 2%



FOR 2023 01							
ACCOUNTS FOR: 0050 LANDFILL-ENTERPRISE FUND	ORIGINAL APPROP	TRANFRS/ ADJSTMTS	REVISED BUDGET	YTD ACTUAL	ENCUMBRANCES	AVAILABLE BUDGET	PCT USE/COL
504240 LANDFILL OPERATION							
\$04240 000120 SAFETY PROGRAMS \$04240 000205 DALTON ALLOCATION \$04240 000402 REPAIRS - TIRES \$04240 000402 REPAIRS - LT EQUI \$04240 000592 TIRE PURCHASES \$04240 000594 PURCHASES - LT EQ \$04240 000594 PURCHASES - LT EQ \$04240 000760 MATERIALS/CONTRAC \$04240 000770 BRUSH GRINDING \$04240 001020 COMPUTER SOFTWARE \$04240 001690 ENVIRONMENTAL TES \$04240 001740 RECYCLING/EDUCATI \$04240 001742 RECYCLING/EDUCATI \$04240 001742 RECYCLING EDUCATI \$04240 001740 RECYCLING \$04240 01170 WAGES - PART TIME \$04240 511100 WAGES - OVERTIME \$04240 511300 WAGES - OVERTIME \$04240 51200 GROUP INSURANCE \$04240 512100 GROUP INSURANCE \$04240 512100 ROUPLOYMENT COMP \$04240 5122	$\begin{array}{c} 15,000\\ 40,000\\ 60,703\\ 15,000\\ 3,500\\ 38,000\\ 14,000\\ 250,000\\ 250,000\\ 130,000\\ 2,000\\ 199,319\\ 65,000\\ 74,500\\ 74,500\\ 30,000\\ 50,000\\ 1,148,000\\ 2,286,744\\ 56,065\\ 299,833\\ 4,500\\ 415,000\\ 202,162\\ 242,357\\ 26,749\\ 5,000\\ 202,162\\ 242,357\\ 26,749\\ 5,000\\ 72,300\\ 13,306\\ 116,000\\ 35,000\\ 75,000\\ 13,306\\ 116,000\\ 35,000\\ 29,000\\ 3,000\\ 25,000\\ 11,000\\ 8,810\\ 30,000\\ 190,000\\ 190,000\\ \end{array}$	000000000000000000000000000000000000000	$\begin{array}{c} 15,000\\ 40,000\\ 60,703\\ 15,000\\ 3,500\\ 38,000\\ 14,000\\ 50,000\\ 250,000\\ 130,000\\ 2,000\\ 199,319\\ 65,000\\ 74,500\\ 74,500\\ 30,000\\ 50,000\\ 1,148,000\\ 2,286,744\\ 56,065\\ 299,833\\ 4,500\\ 415,000\\ 202,162\\ 242,357\\ 26,749\\ 5,000\\ 13,306\\ 116,000\\ 35,000\\ 13,306\\ 116,000\\ 35,000\\ 13,306\\ 116,000\\ 35,000\\ 29,000\\ 13,300\\ 11,000\\ 85,000\\ 29,000\\ 3,000\\ 25,000\\ 11,000\\ 8,810\\ 30,000\\ 190,000\\ 190,000\\ \end{array}$	$\begin{array}{c} 1,550.00\\ & .00\\ 5,058.62\\ & 80.95\\ & .00\\ 769.69\\ 569.00\\ & .00\\ 12,591.47\\ & .00\\ & .00\\ 12,591.47\\ & .00\\ & .00\\ 516.40\\ & .00\\ 1,232.45\\ 2,241.00\\ 8,999.95\\ 123,885.76\\ 2,241.00\\ 8,999.95\\ 123,885.76\\ 2,471.93\\ 15,327.00\\ & .00\\ 34,770.14\\ 13,604.09\\ 13,991.17\\ 2,709.54\\ & .00\\ & .00\\ 1,011.30\\ & .00\\ & .00\\ 1,011.30\\ & .00\\ & .00\\ 1,595.15\\ & .00\\ 1,421.47\\ 914.20\\ & .00\\ 1,924.84\\ 11,818.35\\ \end{array}$	$\begin{array}{c} .00\\ .00\\ .00\\ .00\\ .00\\ .00\\ .00\\ .00$	$\begin{array}{c} 13,450.00\\ 40,000.00\\ 55,644.38\\ 14,919.05\\ 3,500.00\\ 37,230.31\\ 13,431.00\\ 50,000.00\\ 237,408.53\\ 130,000.00\\ 2,000.00\\ 199,319.00\\ 64,483.60\\ 74,500.00\\ 2,000.00\\ 199,319.00\\ 64,483.60\\ 74,500.00\\ 2,568.24\\ 5,579.00\\ 1,139,000.05\\ 2,162,858.24\\ 5,579.00\\ 1,139,000.05\\ 2,162,858.24\\ 5,579.00\\ 1,139,000.05\\ 2,453,593.07\\ 284,506.00\\ 4,500.00\\ 380,229.86\\ 188,557.91\\ 228,365.83\\ 24,039.46\\ 5,000.00\\ 72,300.00\\ 12,294.70\\ 116,000.00\\ 35,000.00\\ 72,294.70\\ 116,000.00\\ 23,578.53\\ 10,085.80\\ 8,685.10\\ 28,075.16\\ 178,181.65\end{array}$	10.3% .0% 8.3% .5% .0% 2.0% 4.1% .0% 5.0% .0% .0% .0% .0% 4.1% 4.5% .8% 5.4% 4.5% .8% 5.4% 4.5% .8% 5.4% 5.1% .0% 8.4% 6.7% 5.8% 10.1% .0% .0% .0% 5.5% .0% .0% 5.5% .0% .0% .0% .0% .0% .0% .0% .0% .0% .0



FOR 2023 01							
ACCOUNTS FOR: 0050 LANDFILL-ENTERPRISE FUND	ORIGINAL APPROP	TRANFRS/ ADJSTMTS	REVISED BUDGET	YTD ACTUAL	ENCUMBRANCES	AVAILABLE BUDGET	PCT USE/COL
504240 531200 UTILITIES 504240 531250 OIL - LUBRICANTS 504240 531270 GASOLINE 504240 531275 DIESEL 504240 531600 SMALL EQUIPMENT < 504240 531700 OTHER SUPPLIES 504240 579000 CONTINGENCY	95,000 35,000 45,000 450,000 30,000 5,000 100,000	0 0 0 0 0 0	95,000 35,000 45,000 450,000 30,000 5,000 100,000	6,260.49 .00 28,497.13 .00 .00 .00 .00	.00 .00 .00 .00 .00 .00 .00	88,739.51 35,000.00 16,502.87 450,000.00 30,000.00 5,000.00 100,000.00	6.6% .0% 63.3% .0% .0% .0% .0%
360L LEACHATE TRANSPORT/DISPOSAL							
504240 531200 360L UTILITIES	110,000	0	110,000	9,222.13	.00	100,777.87	8.4%
TOTAL LANDFILL OPERATION	7,296,848	0	7,296,848	303,886.62	.00	6,992,961.38	4.2%



FOR 2023 01							
ACCOUNTS FOR: 0050 LANDFILL-ENTERPRISE FUND	ORIGINAL APPROP	TRANFRS/ ADJSTMTS	REVISED BUDGET	YTD ACTUAL	ENCUMBRANCES	AVAILABLE BUDGET	PCT USE/COL
504260 METHANE GAS OPERATIONS504260 000610ENGINEERING504260 000625TREATMENT EQUIP M504260 000690CONSTRUCTION QA/Q504260 000760MATERIALS/CONTRAC504260 522320RENTAL - EQUIPMEN	8,500 20,000 20,000 5,000	0 0 0	8,500 20,000 20,000 5,000	.00 61.35 .00 26.10	.00 .00 .00 .00	8,500.00 19,938.65 20,000.00 4,973.90	. 0% . 3% . 0% . 5%
504260 523100 INSURANCE COMMERC 504260 531200 UTILITIES 504260 579000 CONTINGENCY	5,000 2,000 85,000 25,000 10,000	0 0 0	2,000 85,000 25,000 10,000	.00 .00 1,582.34 .00	.00 .00 .00 .00	2,000.00 85,000.00 23,417.66 10,000.00	.0% .0% 6.3% .0%
TOTAL METHANE GAS OPERATIONS	175,500	0	175,500	1,669.79	.00	173,830.21	1.0%



FOR 2023 01							
ACCOUNTS FOR: 0050 LANDFILL-ENTERPRISE FUND	ORIGINAL APPROP	TRANFRS/ ADJSTMTS	REVISED BUDGET	YTD ACTUAL	ENCUMBRANCES	AVAILABLE BUDGET	PCT USE/COL
504290 LANDFILL CLOSURE							
504290 000570 SEDIMENTATION/ERO 504290 000610 ENGINEERING 504290 000880 GROUNDWATER MONIT 504290 001520 VEG 504290 001520 VEG 504290 001530 CAP 504290 001545 METHANE 504290 001560 ROAD 504290 531200 UTILITIES	5,000 15,000 45,000 20,000 10,000 20,000 20,000 5,000	0 0 0 0 0 0 0	5,000 15,000 45,000 5,000 20,000 10,000 20,000 5,000	.00 .00 .00 .00 .00 .00 163.00	.00 .00 .00 .00 .00 .00 .00	5,000.00 15,000.00 45,000.00 5,000.00 20,000.00 10,000.00 20,000.00 4,837.00	.0% .0% .0% .0% .0% .0% 3.3%
TOTAL LANDFILL CLOSURE	125,000	0	125,000	163.00	.00	124,837.00	.1%
TOTAL LANDFILL-ENTERPRISE FUND	2,373,748	0	2,373,748	-460,871.01	.00	2,834,619.01	-19.4%
TOTAL REVENUES TOTAL EXPENSES	-9,340,500 11,714,248	0 0	-9,340,500 11,714,248	-774,400.94 313,529.93	.00 .00	-8,566,099.06 11,400,718.07	

Monthly Rainfall 2022 Old Dixie Hwy MSWL

Date	January	February	March	April	May	June	July	August	September	October	November	Decembe
1	0.04							0.18				
2	1.26	0.30				0.90	0.33	0120				
3	0.33	3.47										0.29
4		0.26			0.10			0.24	1.20			
5				1.14	0.17				0.68		0.07	2.15
6	0.25			1.29	0.12		1.55	0.04	0.63			0.32
7			0.37	0.01	0.01	0.43	0.08	0.51			0.18	0.02
8			0.71			0.25	1.57					0.03
9	0.74		0.63			0.08	0.40	1.67				0.21
10	0.01						0.12	2.29	0.35			0.02
11			0.12					1.08	0.39		1.37	0.04
12			0.39								0.03	
13										0.26		
14				0.57	0.01							0.71
15	0.12		0.14		0.32						0.52	0.38
16	1.62		0.94	0.98								
17	0.08	1.63				0.01				0.04		
18			0.30	0.07		0.01						
19			0.01					0.93				
20	0.10							0.35	0.13			
21		0.43					0.05	0.32				
22		0.04	0.33		0.26			0.41			0.02	0.12
23		1.70	1.59		0.53							0.01
24					1.00							
25		0.10			0.19		0.01	0.01	0.23	0.66	0.21	
26		0.01		0.24	0.42			0.38	0.02		0.02	
27		0.89			0.01	0.14					0.20	
28							0.99					
29							0.75				1.27	
30						0.10	0.10	1.07		0.29	1.39	
31			0.95		0.01		0.16	0.01		0.43		0.02
Total	4.55	8.83	6.48	4.30	3.15	1.92	6.11	9.49	3.63	1.68	5.28	4.32
Normal	5.86	4.93	6.34	4.30	4.28	4.38	4.76	3.65	5.00	3.31	4.79	4.92
% of Normal	78%	179%	102%	100%	74%	44%	128%	260%	73%	51%	110%	88%
YTD	4.55	13.38	19.86	24.16	27.31	29.23	35.34	44.83	48.46	50.14	55.42	59.74
YTD Normal	5.86	10.79	17.13	21.43	25.71	30.09	34.85	38.50	43.50	46.81	51.60	56.52
% of Normal	78%	124%	116%	113%	106%	97%	101%	116%	111%	107%	107%	106%

dverhoeff@dwswa.org

From:	Jevin S. Jensen <jjensen@whitfieldcountyga.com></jjensen@whitfieldcountyga.com>
Sent:	Saturday, February 11, 2023 2:53 PM
То:	dverhoeff@dwswa.org
Subject:	Fw: Carpet Capital 10 Miler

Dirk, can you add this to our next agenda and brief us on it?

Thanks, Jevin Jensen Chairman, Whitfield County Board of Commissioners

This email is delivered from a Whitfield County government account and its contents and any response may be subject to full public disclosure pursuant to the State Open Records Act, OCGA 50-18-70, et seq. Do not assume privacy of any message. However, because this email may otherwise contain confidential or privileged information, if you are not the intended recipient, you should not read, disseminate, or copy this email. If you have received this email in error, please notify the sender immediately and delete from your system."

From: will musto <will@mus.to> Sent: Thursday, February 9, 2023 2:52 PM To: Jevin S. Jensen <jjensen@whitfieldcountyga.com> Subject: Carpet Capital 10 Miler

CAUTION: This email originated from outside of the organization. Do not click links or open attachments unless you recognize the sender and know the content is safe.

Hey Jevin,

Since last fall, I'm the race director for the Carpet Capital 10 Miler (<u>www.carpetcapital10miler.com</u>), a race which has been run 32 times (since 1988, with a break from 2019-2021), starting at Varnell Elementary School, down Hwy 2, up Old Prater Mill Road before culminating on McGaughey Chapel Road -- it's an out and back course, so the turnaround is a little bit past McGaughey Loop.

Our race is in December; this year it will be 12/9. We were able to draw about 120 participants in 2022, which we were super pleased with. We started the planning process from scratch around 10/1 and so with a 10 week ramp up and reviving a "dead" event that had fallen off folks' calendars, we felt that this was a huge success.

On top of the participation numbers, we were able to see some of the fastest times in the world over the 10 mile distance; the men's winner ran the 24th fastest time in 2022 in the entire world, and the women's winner ran the 79th fastest time in 2022 in the entire world.

I highlight all of that because this year, 2023, we hope to blow the event up a little bit. We're targeting about 300 participants and planning to bring in some of the nation's fastest runners -- hoping to have 5-10 world class performances per gender, instead of just one :)

One issue we ran into this past year (and I think an issue that actually played a big role in the Carpet Capital Running Club folding this race up several years ago) was the vehicular traffic on the course. We worked closely with the Sherrif's Department for the 2022 edition but they were unwilling to fully close the roads due to the DWSWA Convenience Center on McGaughey Chapel Road (it falls at roughly the 4 and 6 mile mark on our course) -- which is reasonable! Their stated intention was to keep the flow of traffic pretty slow (we had 8 deputies on-course in their vehicles with the lights on), but from the reports on-course that I heard (I was actually at the school for most of the race, managing the event from there), that didn't necessarily happen.

I met last week with Dirk Verhoeff, Terry Jumper, and Amy Hartline of the DWSWA about working with them to adjust the hours of that center on that date to allow the sherrif's department to feel comfortable closing the roads fully. They expressed a willingness to continue the conversation, but asked me to reach out to you as well.

I don't believe we can safely have an event the size (and competition caliber) that I'm envisioning without an opportunity to close down the roads. I know it's definitely an ask, but I think that this is a great chance to continue to revive a race that can truly highlight Dalton and Whitfield County at a high level. It is within my five year plan to apply to host USA Track and Field Nationals at the 10 Mile distance, which would further highlight the beauty of our area and thrust road racing in the entire NWGA region into the national spotlight.

Is this something that you're willing to chat about? I'm happy to answer any questions you may have or work with you in whatever manner you need.

Thanks for your time,

Will Musto Co-Director The Carpet Capital 10 Miler

will musto 706 313 4758

n	NAR	ATHON"		Phone: (205)	EQUIPMENT (PO Box 179 Vernon, AL 35) 695-9105 Fax Il Free: (800) 633)8 5 592 x: (205)	695-9150		m. EØ	, Gurotte Ge		
Quotation	Information				1000			1 7. 1	-		-	
Regional Sales Manager:		Matt Harris		Quote Date:	11/29/2022	2						
tegional Sales Manager	Email:	matt.harris@doveresg.com		EXPIRES:	12/29/2022	z		V	alid 30 C	Davs		
egional Sales Manager	Phone:	662-889-3998								ise Noted		
nside Sales Coordinator	:											
QU	OTATION	NO:		C.L. M.	11	1292	022	1. A.	100	A strength		
Sold To: Da	lton-Whitfiel	d Solid Waste Authority	Ship To:	Dalton, Ga								
Address:			Address:									
Address:			Address:									
City / State / Zip:			City / State / Zip:									
Country:			Attn:				Phone	8				
Contact: Mi	chael Foxx	Phone:										
QUANTITY		DESCRIPTION				r		1	-			aniar (tam)
	-					<u> </u>	ST PRICE		100		NEI	PRICE (*QTY
1 Recyclir	ng Sort Syst	em per drawing 79675 Price includes:				\$	301,165.00)			\$	301,165.00
5	walls, Emer	36" wide infeed slider bed co 36" wide sort conveyo platform with drop chutes, stairs gency pull cord stop switch both Emergency stop buttons for infee Control panel, 460v, with 2) 5	r s, hinged gates, and l sides of sort convey ed conveyor								Ś	-
		TIONS (SPECIFY IF CUSTOM) crossbelt conveyor										
	Stai	Price includes: Magnetic crossbelt conver Magnet mounting stand nless steel section of conveyor u Emergency stop button	i nder magnet s									
		Controls 460v Fixed speed moto	or starter								Ś	-
											\$	-
											\$	-
											\$	-
											\$	-
											ې د	-
	SUBTO	TAL OF EQUIPMENT AND OPTIO	NS			\$	348,221.00		\$	-	ŝ	348,221.00
	Sta	andard Equipment Options										
		g, building work, founda ent, or any local fees/pe		difications	Subtotal: Special Options Surcharge: Estimated Freig Estimated Insta	ght:		0.0	0%			\$348,221.00 \$0.00 \$0.00 \$4,798.00 \$70,750.00
					Estimated Sales Total:	s Tax:		0.0	0%			\$0.00 \$423,769.00
 Stan Unitivity Terrifina Priciona Priciona<th>ndard MARATHO ess you have a s bloed at time of s ms for Recycling il 10% due net 30 ing does not inci- ted taxes are ess adlation dates au e of equipment o ional pricing for</th><th>Solutions, Blok Pak and M-Series of D days after shipment. Jude freight, fees, taxes, licenses, pe timated. Tax exemption certificate e estimated and installation may ci</th><th>nty applies, depending athon with different t ders - The fallowing P, rmits, building modific must be supplied whe hange based upon site by Key Accounts does</th><th>erms, payment te AYMENTS are req ations, project m n placing order. readiness. Mara not apply to proj</th><th>Total: cation erms are 100% pa ulred for orders o anagement, insta Certificate providu thon reserves the ects located in Ne</th><th>over \$50 over \$50 illation ied often e right t</th><th>0,000: 30% d or start up t r equipment o charge a r</th><th>wn above Net 30 lue at time of or raining charges Involces will noi emobilization fe</th><th>D days froi der, 60% d unless spe t guarante e if the sit</th><th>due 14 days pr cifically stated te credit of sak te is not ready</th><th>ior to I. 25 tax for In:</th><th>\$423,769. Il orders are shipment, an</th>	ndard MARATHO ess you have a s bloed at time of s ms for Recycling il 10% due net 30 ing does not inci- ted taxes are ess adlation dates au e of equipment o ional pricing for	Solutions, Blok Pak and M-Series of D days after shipment. Jude freight, fees, taxes, licenses, pe timated. Tax exemption certificate e estimated and installation may ci	nty applies, depending athon with different t ders - The fallowing P, rmits, building modific must be supplied whe hange based upon site by Key Accounts does	erms, payment te AYMENTS are req ations, project m n placing order. readiness. Mara not apply to proj	Total: cation erms are 100% pa ulred for orders o anagement, insta Certificate providu thon reserves the ects located in Ne	over \$50 over \$50 illation ied often e right t	0,000: 30% d or start up t r equipment o charge a r	wn above Net 30 lue at time of or raining charges Involces will noi emobilization fe	D days froi der, 60% d unless spe t guarante e if the sit	due 14 days pr cifically stated te credit of sak te is not ready	ior to I. 25 tax for In:	\$423,769. Il orders are shipment, an
* For * Any	customer-perfor changes to proc	med or third party installations arn fuct configuration or delivery addre stions, please feel free to contact yo	anged by customer, cu ss/date after order is (stomer is respons	sible for completin		installation i	in accordance wi	ith OSHA d	and ANSI Stand	lards.	



MARATHON EQUIPMENT COMPANY PO Box 1798 Vernon, AL 35592

Phone: (205) 695-9105 Fax: (205) 695-9150 Toll Free: (800) 633-8974

11292022

TERMS AND CONDITIONS OF SALE

1. ORDERS. All orders are subject to acceptance or rejection by Environmental Solutions Group, its subsidiaries, or affiliates including but not limited to: Hail Environmental, Marathon Equipment Company, The Curotto-Can, LLC, and Bayne Machine Works (collectively, "ESG"). NO ORDERS MAY BE CHANGED IN ANY MANNER WITHIN THERTY DAYS OF THE SCHEDULED PRODUCTION DATE. ANY CHANGES REQUIRED BY THE CUSTOMER WITHIN THIS 30-DAY TIME FRAME may incur additional charges AND WILL CAUSE THE ORDER TO BE REMOVED FROM THE PRODUCTION SCHEDULE AND RESCHEDULED AS DEEMED NECESSARY BY ESG IN ITS SOLE JUDGMENT. 2. ORDER CANCELLATION. After acceptance, orders for solid waste management and/or recycling Products ("Products") cannot be cancelled except upon terms that will comp nsate ESG fully for all i

loss or damage sustained. 3. ORDER ACKNOWLEDGEMENTS. An Order Acknowledgment ("OA") must be reviewed, signed and returned to the applicable ESG subsidiary or affiliate to indicate Purchaser's verification the order is accurate. ESG reserves the right to hold an order from being slotted in the Production Schedule until a signed OA has been received. Regardless of whether an Order Acknowledgement has been executed, Purchaser expressly waives any claims of error or loss for orders that are production beings. 4. CUSTOM ORDER REQUESTS. Orders for Products with components not regularly carried in stock or requiring special engineering, special parts ordering or special manufacture are in every case subject to approval by the Product Management department of ESG and shall be subject to the procedures and qualifications set forth in ESG's Custom Order Policy as published by ESG and/or posted on the respective ESG website. Work aser's request such as sketches, drawings, design, testing, fabrication and materials shall be charged at then-current rates.

5. PERFORMANCE. ESG shall not be liable for damages of any kind whatsoever arising from failure to complete the contract in accordance with its items if such changes are due to Acts of God, wars, severe we es, fires, floods, accidents, material shortages, delays in transportation and other acts of force maieure or other causes beyond its reasonable control

6. INTELLECTUAL PROPERTY. Sketches, engineering drawings, specifications, models, mock-ups, manuals, marketing materials, and all preparatory work submitted to, created or furnished by ESG shall remain its exclusive property. No other customer use of these materials is authorized, nor may derivations, alternatives or modifications created there from be used or disclosed to anyone except with the prior written consent of ESG.

7. SHIPMENT AND F.O.B. POINT. All shipments will be made after completion of manufacture unless otherwise agreed to in writing. In the event that agreement is reached for ESG to ators completed itams, the Purchaser will be hvoiced immediately upon completion of manufacture, and such invoice shall be due and payable according to these terms. Storage shall be at the risk of the Purchaser and ESG shall be liable only for the ordinary care of the property. Unless otherwise stated in writing, all prices quoted or otherwise listed are F.O.B. point of manufacture. In all cases, in-transit flability and risk of loss transfers to the Purchaser at the time of delivery to the Purchaser, their employees, agents, or a delivery service or common carter – whichever occurs first. Unless otherwise provided, with respect to the attachment or affixing of ESG Products to the Purchaser's property (e.g.

truck chassis), title and risk of loss with respect to such Products are transferred to Purchaser upon initiation of such attachment. 8. PURCHASER'S PROPERTY. ESG may charge the Purchaser at current rates, for handling and storing Purchaser's property (e.g. truck chassis or Purchaser-supplied accessories) when held for more than thirty days. All Purchasers' property, or third parties' property, that is stored by ESG or its employees, agents or assigns (whether on or off ESG facilities) is at the Purchaser's or other party's risk. ESG shall only provide for ordinary care of the property and shall not be liable for any loss or damage thereto caused by fire, water, corrosion, vandalism, theft, negligence, or any cause whatsoever. It is the Purchaser's unconditional obligation to insure its accept the risk of loss.

9. TRAINING. It is the Purchaser's responsibility to provide these Terms & Conditions of Sale to the Product owner and to specifically notify the Product owner that it is the Product owner's responsibility to ensure that the Operators Manual remains with each unit and the Parts & Service Manual is available for use. Additionally, regardless of whether or not the manufacturer or its designee provides training at the time of Product delivery, the uct owner is responsible for training their operators and maintenance personnel and shall ensure that every person who operates or maintains the Product has been trained on the proper operation, service, storage, service hoist use, battery disconnect use, lock out/tag out procedures and the Product owner's company work rules for each Product. 10. PRICES. All orders are subject to current prices in effect at the time of shipment, including any applicable surcharges. Purchaser must exclusively assign the qualified alternative motor vehicle credit to ESG or its

designee. Purchaser expressly understands and agrees that the pricing quoted for qualified alternative motor vehicles includes a discount predicated on ESG obtaining a stipulated tax credit and Purchaser agrees to fully sate ESG for any reduction or recapture of said qualified alternative motor vehicle tax credit for any reason whatsoever. It is understood that recapture of the tax credit may be caused by converting a Compresso

Natural Gas ("CNG") engine to a diesel engine. 11. PAYMENT AND COLLECTION. ESG's standard domestic payment terms are Net 30 days from the date of invoice unless modified by a separate written agreement with your company. For non-domestic shipm etter of Credit or other ESG approved surety of payment may be required prior to shipment. Notwithstanding the foregoing, ESG reserves the right to offset payments against open account balances and administer credit Letter of Cheft of Cheft So approved survey on payment may be required prof to singurine. Notify the control of the second se Purchaser shall be responsible for all costs incurred by ESG in the collection of outstanding monies including but not limited to: collection agency fees, judgment, interest expense, settlement, could add administration costs, attorney's fees, etc. ESG reserves the right to charge and collect late fees for overdue payments. 12. TAXES. Unless specifically stated on your quotation and invoice, prices charged by ESG do not include Federal, State, City or other excise, occupation, sales, use, VAT or similar taxes which are extra and are the

customers' obligation to pay to the applicable taxing authority at rates in effect at time of shipment. If Federal Excise Taxes are included and listed on the order acknowledgement or invoice, they are stated at the rates and regulations in effect at the time this order is written, and are subject to revision in accordance with rates and regulations in effect at time of shipment. If Federal Excise Taxes are not for the order acknowledgement or invoice, they are stated at the rates and regulations in effect at the time this order is written, and are subject to revision in accordance with rates and regulations in effect at time of shipment. If Federal Excise Taxes are not included on ESO's invoice, this shall not 13. PRODUCT IMPROVEMENT. ESG reserves the right to change its solid waste management & recycling Product offerings (collectively, "Products"), Product specifications, material or component suppliers, Product

design, and/or Production procedures at any time in its sole judgment. 14.WARRANTY. ESG warrants its Products in accordance with the applicable ESG subsidiary or affiliate's Warranty Statement (the "Warranty Statement") provided with the Product or published on the respective we unless you have a contract with ESG providing specific terms and conditions of warranty. A copy of the Warranty Statement is available from your Dealer and is policable basis for the Product. While the fast in the Warranty Statement for each respective ESG entity is more specific and shall prevail, ESG's Product warranty is expressly limited to repair or replacement of any component or part thereof, for any such Product that is determined by ESG to be defective in materials or workmanship. The component or part shall be replaced without cost to the first purchaser for materials or worked such unit is returned for such repair or replacement to an authorized ESG Dealer within six months from the unit's in-service date to such first purchaser. Any Product warranty is not transferable, accept for sales demonstration units. No irranty claims will be processed on any ESG Product unless the warranty registration was submitted timely to the ESG Customer Support Department applicable to the Product. Any service parts sold by ESG carry a six warranty calins will be processed on any Eos Product unless the warranty registration was submitted timely to the Eos Customer support bepariment applicable to the Product. Any service part warranty, month warranty for part replacement only, due to a defect in material or workmanship. Troubleshorting time, component removal and histaliation labor cost is excluded from ESO's service part warranty. 15. WE MAKE NO OTHER WARRANTY, EXPERSS OR IMPLED, AND MAKE NO WARRANTY OF MERCHANTABILITY OR FITNESS FOR ANY PARTICULAR PURPOSE. Any improper use, operation beyond rated capacity, substitution of non-OEM parts not specifically approved by us in writing, or any alteration or repair by other is no subditive materially and adversely shall vold this Warranty. NO EMPLOYEE OR REPRESENTATIVE OF ESG IS AUTHORIZED TO CHANGE THIS WARRANTY IN ANY WAY OR GRANT ANY OTHER WARRANTY, except as part of a definitive written agreement between the manufacturer and

The above warranty supersedes and is in Bio of all other warranties whether express or implied. 16. NO INDIRECT OR CONSEQUENTIAL DAMAGES. ESG hereby disclaims and does not assume any liability whatsoever for costs or expenses related to the use or unavailability of its Product for any reason, including but To child the construction of the second seco

suppliar's location. 18. CHOICE OF LAW AND VENUE. This agree nent shall be interpreted according to the laws of the State of Tennessee. Any claims lodged against ESG involving this order in any way must be filed and adjudicated in the Circuit or Federal Court located in Hamilton County, Tennessee, and in the case of appeal, at the situs of their respective appellate Courts. 19. NON-WAIVER. Our failure at any time to exercise any right we may have under this agreement shall not constitute a waiver thereof nor prejudice our right to enforce same thereafter. 20. SECURITY INTEREST. The Purchaser hereby grants a first priority purchase money security interest and lien to ESG in and to all Products and goods sold to Purchaser and to which these Terms & Conditions of Sale

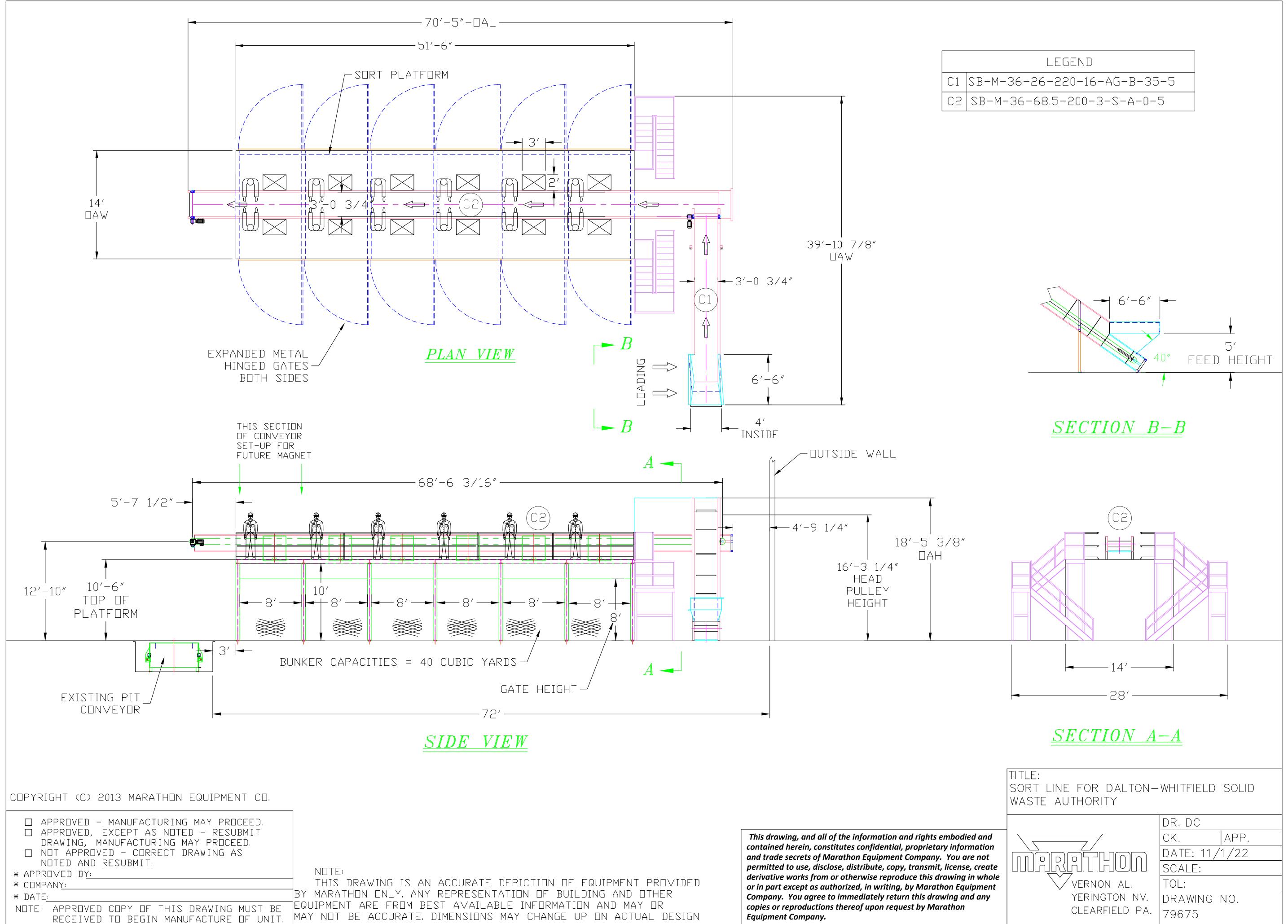
relate, to all chassis and trucks to which any such Products or goods become accessions, and to all Products, proceeds and accessions thereto, from time to time (collectively, the "Product Collateral") to secure all obligations of the Purchaser or any person or entity related to Purchaser, under any agreement, arrangement or financing with or provided by the Company, including without limitation, the obligation to pay the unpaid purchase price of all Products and goods from time to time sold by ESG to Purchaser (collectively, the "Obligations"). The Purchaser represents and warrants that none of the Product Collateral is subject to any other lian, security interest or claim of any type or nature, and covenants that it: (i) will not create or permit to exist any licen, security interest or claim in any portion of the Product Collateral in favor of any other person, (ii) will pay, to any delinquency, all taxes (including all property taxes), charges or other obligations which may be owing with respect to the Product Collateral from time to time, (iii) will not change its name, place of incorporation or fill pay, pric b any delinquency, all taxes (including all property taxes), charges of other obligations wince may be owning win respect to the Product Collateral inter, they will not charge is name, base of any delinquency, all taxes (including all property taxes), charges of other obligations wince may be owning win respect to the Product Collateral inter, they will not first providing ESG with not less than 30 days prior written notice, (iv) will take all steps requested by ESG to obtain and maintain the perfection of the security interests granted hereunder, (v) will keep the Product Collateral fully insured against destruction or damage in an amount up to its full insurable value, and will name ESG as additional insured and loss payee under all such insurance policies, and (vi) will cooperate with ESG upon any default of any of the Obligations and will, at the request of ESG, turn over and deliver all Product Collateral to or at the direction of ESG. Purchaser will, at ESG's equests is order that it may have at all times a first priority purchase money security interest and lien. securing the Obligations. Purchaser hereby authorizes ESG to file financing statements and amendments therein to all relevant jurisdictions naming Purchaser and each and the security interest and amendments therein in all relevant jurisdictions naming Purchaser and each and the security interest and amendments therein in all relevant jurisdictions and mendments and amendments therein in all relevant jurisdictions and and the security interest and amendments therein in all relevant jurisdictions and and the security interest and amendments therein and an each and the security interest and amendments therein and an each and the security interest and amendments therein and including the above Terms & Conditions of Sale, contains the complete and final agreement between the parties hereto and no Purchaser-supplied purchase order terms, verbal agreement, or other document in any way modifying or supplementing any of these terms and conditions will be binding on ESG unless agreed to in riting by an authorized representative of ESG.

ACCEPTANCE

Quotation Accepted By (Signature):

Printed Name and Title of Authorized Signatory:

Date:



Dalton-Whitfield Solid Waste Authority 2023 Lift Truck Quotes Monday, February 20, 2023

Item	Distributor	Standard Warranty	Full Coverage	Extended Price	Delivery
CAT 6000 lb	Bailey Co.	12 Months / 2000 Hrs	60 months / 10000 Hrs	\$ 48,299.00	2023
Hyster 6000 lb	LiftOne	12 Months / 2000 Hrs	36 Months / 6000 Hrs	\$ 58,066.40	2023
CLARK 6000 lb	Material Handling Inc.	24 Months / 4000 Hrs	60 Months / 10000 Hrs	\$ 40,925.00	2024

\$ (7,374.00)

Recommendation is Bailey Co CAT for \$48,299.

Motion

Second



1381 Hwy. 286 W. Chatsworth, GA 30705 ELLIS contracting, inc. 706-695-9838

P.O. Box 426

Fax (706) 517-3114 elliscontracting@yahoo.com

Eton, GA 30724-0426

February 3, 2023

Dalton-Whitfield Regional Solid Waste Management Authority P.O. Box 1205 Dalton, GA 30722-1205

Attn.: Dirk Verhoeff

Ref.: MRF 4" Water Line

<u>Quote</u>

Replace existing 4" PVC with 4" HDPE I.P.S. by directional bore, approximately 1,500 L.F. With 2 - tie ins to existing

Lump Sum Total

\$ 62,500.00

			<i>Material Recove thly Revenues /</i> Yearly Total	' Exp	penditures			
MRF Revenues		Loads	rearry rota	20.			-	
MA Revenues	User Fees	4871	21751.10 tons	đ	963,545.14			
	OCC	73	1651.18 tons	\$				
		20	430.80 tons	\$	217,554.15			
	Mixed Paper Aluminum		19.24 tons	\$	28,522.40			
	Bi-metal	1		\$	18,085.60			
	Glass	0 10	0.00 tons	\$	7 106 06			
	#1 PET	7	236.99 tons 159.84 tons	\$	7,106.96			
				\$	83,424.90			
	HDPE	2	40.30 tons	\$	29,217.60	Cala Laada		100
	PP Carpet	0	0.00 tons	\$	-	Sale Loads		138
	N 6 Carpet	1	14.82 tons	\$	889.05	Sale Tons		2885.58
	N 66 Carpet	1	22.48 tons	\$	1,798.60	Sale Dollars	Ş	420,593.26
	Carpet Pad / Cusl	5	47.15 tons	\$	11,316.00			
	Mixed Carpet/Roll		30.24 tons	\$	3,024.00			
	Mixed Plastic 1-7	0	0.00 tons	\$	-			
	Contract Bales	11	232.54 tons	\$	19,654.00	Revenues	¢	1,384,138.40
MRF Expenses				-		Revenues	Ψ	1,00-7,100.40
Labor	Wages & Benefits			\$	451,821.61			
	Temp Labor			\$	14,527.92			
	Inmate Labor			\$	91,666.63	Labor	\$	558,016.16
Fixed	Electric			\$	29,332.76		T	
	Security System			Ś	677.52			
	Propane			Ś	4,550.05			
	Insurance - Average	je		\$	1,842.00			
	Water	,.		\$	2,689.04			
	Telephone			\$	2,316.95			
	Cell			\$	710.88			
	Cell			Ψ	710.00	Fixed	\$	42,119.20
City Curbside	Revenue Sharing	786	823.56 tons @	\$	30.00	ton Curbside	\$	24,706.80
Supplies	Baling Wire		4413 Bales @	\$	3.00	bale	\$	13,239.00
	Supplies			\$	-		\$	2,561.73
Recycling Pulls	Internal Rolloff		586 pulls @		110.00	ea	\$	64,460.00
Glass Transportation			10 pulls @		365.00		\$	3,650.00
Electronics Recycling							\$	339.30
Vehicle	Fuel and Lube						\$	25,800.00
Balefill/Disposal	D-W to Bale Fill	29	54.00 tons @	\$	21.75		\$	1,174.50
	D-Bale (others)	425	6401.28 tons @	\$	21.75		ŝ	139,227.84
	Residual Waste	5	15.74 tons @	•	22.75		\$	358.09
	MRFLandfill		10569.62 tons @		22.75		\$	240,458.86
Repair/Maintenance			inual Cost	*	LL./ J		\$	6,030.00
	Repairs/Maint	270 0174					\$	102,827.46
NON Cash Ex							-	
Baler Depreciation	\$ 2,353.70							
Building Depreciation								
	\$ 8,473.16							
						Expenses	\$	1,224,968.93

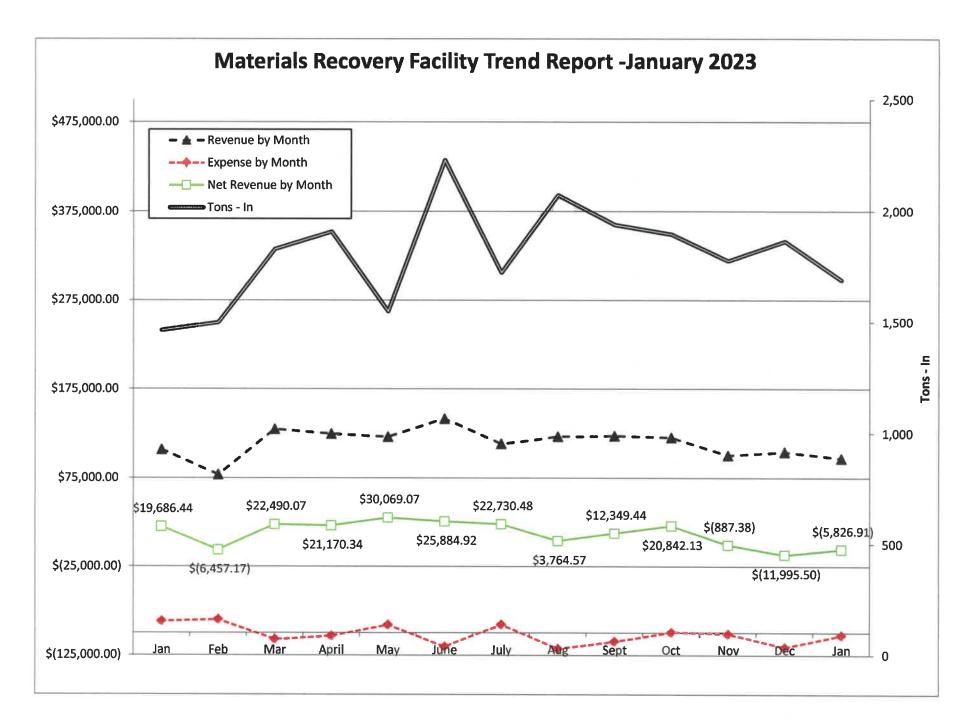
NOTES			
Avoided Disposal Fees \$ 175,464.64 Saved Airspace 7536.7	Total Revenues Total Expense Net Revenue	\$ \$ \$	1,384,138.40 1,224,968.93 159,169.47

	M	ontniy	' Revenues / .	EX	per	nditures			
			January-2	23					
MRF Revenues		Loads							
	User Fees	351	1691.08 tons		\$	87,567.75			
	OCC	7	158.21 tons		\$	7,119.45			
	Mixed Paper	1	22.00 tons		\$	220.00			
	Aluminum	0	0.00 tons		\$	-			
	Bi-metal	0	0.00 tons		\$	-			
	Glass	0	0.00 tons		\$ \$	-			
	#1 PET	0	0.00 tons		\$	-			
	HDPE	0	0.00 tons		\$	-			
	PP Carpet	0	0.00 tons		\$ \$	-	Sale Loads		9
	N 6 Carpet	0	0.00 tons		\$	-	Sale Tons		200.29
	N 66 Carpet	0	0.00 tons			-	Sale Dollars	\$	9,347.45
	Carpet Pad / Cusl	0	0.00 tons		\$ \$	-		·	
	Mixed Carpet/Roll	0	0.00 tons		\$	-			
	Mixed Plastic 1-7	0	0.00 tons		\$	-			
	Contract Bales	1	20.08 tons		\$	2,008.00			
						,	Revenues	\$	96,915.20
MRF Expenses									
Labor	Wages & Benefits				\$	41,098.64			
	Temp Labor				\$	15,123.53			
	Inmate Labor				\$	-	Labor	\$	56,222.17
Fixed	Electric				\$	2,391.19			
	Security System				\$	56.67			
	Propane				\$	-			
	Insurance - Average	je			\$	153.50			
	Water				\$	321.35			
	Telephone				\$	200.11			
	Cell				\$	59.24			
							Fixed	\$	3,182.06
City Curbside	Revenue Sharing	66	67.82 tons	0	\$	30.00	ton Curbside	\$	2,034.60
Supplies	Baling Wire		310 Bales	0	\$	4.00	bale	\$	1,240.00
	Supplies							\$	59.57
Recycling Pulls	Internal Rolloff		52 pulls (\$	110.00		\$	5,720.00
Glass Transportation			0 pulls (0	\$	365.00	ea	\$	-
Electronics Recycling								\$	-
Vehicle	Fuel and Lube			_				\$	2,150.00
Balefill/Disposal	D-W to Bale Fill	2		-	\$	21.75		\$	87.00
	D-Bale (others)	0				21.75		\$	-
	Residual Waste	0			\$	22.75		\$	-
	MRFLandfill		1347.85 tons (0	\$	22.75		\$	30,663.59
Repair/Maintenance		2% of A	nnual Cost					\$	502.50
	Repairs/Maint							\$	880.62
NON Cash Ex									
Baler Depreciation	\$ 2,353.70								
Building Depreciation									
	\$ 8,473.16						_		

Material Recovery Facility Monthly Revenues / Expenditures

NO	TES			
			Total Revenues	
Avoided Disposal Fees	\$	14,926.12	Total Expense	\$ 102,742.11
Saved Airspace		542.77 cy	Net Revenue	\$ (5,826.91)

Expenses \$ 102,742.11



	Target Recycling					2023					
	Commodity	Loads	Tons	Pounds	\$\$\$\$\$	\$ per ton	2022 \$ per ton		2021 per ton		2020 per ton
	Cardboard	34	142.94	285,880	\$6,432.30	\$45.00	\$175.00	\$	95.00	\$	45.00
_	Mixed Paper	1	2.36	4,720	\$23.60	\$10.00	\$90.00	\$	45.00	\$	10.00
January	PET	0	0.00	0	\$0.00	\$240.00	\$460.00	\$	160.00	\$	220.00
	Alum	1	1.00	2,000	\$1,400.00	\$1,400.00	\$1,720.00	\$	1,030.00	\$	840.00
2	totals		146.30	290,600	\$7,855.90			115			
	Cardboard	0	0.00	0	\$0.00	\$0.00	\$170.00	\$	95.00	\$	50.00
F -1	Mixed Paper	0	0.00	0	\$0.00	\$0.00	\$85.00	\$	40.00	\$	5.00
February	PET	0	0.00	0	\$0.00	\$0.00	\$460.00	\$	190.00	\$	240.00
	Alum	0	0.00	0	\$0.00	\$0.00	\$1,960.00	\$	1,130.00	\$	960.00
	totals	0	0.00	0	\$0.00	+0.00	+465 AD		100.00		60 00
	Cardboard Mixed Paper	0	0.00 0.00	0	\$0.00	\$0.00	\$165.00	\$	100.00	\$	60.00
March	PET	0	0.00	0	\$0.00	\$0.00	\$85.00	\$	40.00	\$	5.00
Parch	Alum	0	0.00	ŏ	\$0.00 \$0.00	\$0.00	\$730.00	\$	215.00	\$	250.00 760.00
	totals	0	0.00	0	\$0.00	\$0.00	\$1,980.00	\$	1,280.00	\$	760.00
	Cardboard	0	0.00	0	\$0.00	\$0.00	\$160.00	¢	105.00	÷	95.00
	Mixed Paper	ŏ	0.00	ŏ	\$0.00	\$0.00	\$85.00	\$ \$	40.00	\$ \$	10.00
April	PET	ŏ	0.00	ŏ	\$0.00	\$0.00	\$980.00	\$	300.00	\$	200.00
r qo i i	Alum	ŏ	0.00	ŏ	\$0.00	\$0.00	\$2,020.00	\$	1,360.00	\$	760.00
	totals	ŏ	0.00	õ	\$0.00	40.00	42,020.00	4	1,500.00	Ψ	700.00
-	Cardboard	0	0.00	0	\$0.00	\$0.00	\$155.00	\$	110.00	\$	135.00
	Mixed Paper	õ	0.00	ō	\$0.00	\$0.00	\$85.00	\$	40.00	\$	25.00
May	PET	Ō	0.00	Ō	\$0.00	\$0.00	\$860.00	\$	340.00	\$	200.00
	Alum	0	0.00	0	\$0.00	\$0.00	\$1,350.00	\$	1,360.00	\$	760.00
	totals	0	0.00	0	\$0.00	+	+-,	т	_,	т	
	Cardboard	0	0.00	0	\$0.00	\$0.00	\$155.00	\$	135.00	\$	100.00
	Mixed Paper	0	0.00	0	\$0.00	\$0.00	\$85.00	\$	65.00	\$	25.00
June	PET	0	0.00	0	\$0.00	\$0.00	\$840.00	\$	500.00	\$ \$	190.00
	Alum	0	0.00	0	\$0.00	\$0.00	\$940.00	\$	1,460.00	\$	760.00
-	totals	0	0.00	0	\$0.00						
	Cardboard	0	0.00	0	\$0.00	\$0.00	\$165.00	\$	155.00	\$	80.00
	Mixed Paper	0	0.00	0	\$0.00	\$0.00	\$85.00	\$	85.00	\$	25.00
July	PET	0	0.00	0	\$0.00	\$0.00	\$700.00	\$	510.00	\$	190.00
	Alum	0	0.00	0	\$0.00	\$0.00	\$1,300.00	\$	1,300.00	\$	780.00
	totals	0	0.00	0	\$0.00						
	Cardboard	0	0.00	0	\$0.00	\$0.00	\$140.00	\$	195.00	\$	80.00
•	Mixed Paper	0	0.00	0	\$0.00	\$0.00	\$55.00	\$	110.00	\$	25.00
August	PET	0	0.00	0	\$0.00	\$0.00	\$240.00	\$	555.00	\$	180.00
	Alum	0 0	0.00	0	\$0.00	\$0.00	\$1,300.00	\$	1,530.00	\$	1,020.00
	totals Cardboard	0	0.00	0	\$0.00	÷0.00	40F 00	*	205.00		00.00
	Mixed Paper	0	0.00	0	\$0.00 \$0.00	\$0.00 \$0.00	\$95.00 \$25.00	\$	205.00 115.00	\$	80.00
September		0	0.00	0	\$0.00	\$0.00	\$200.00	\$ \$	560.00	\$	30.00 170.00
September	Alum	õ	0.00	ő	\$0.00	\$0.00	\$200.00	₹ \$	1,670.00	\$ \$	980.00
	totals	õ	0.00	õ	\$0.00	\$ 0.00	\$1,300.00	₽	1,070.00	₽	900.00
(Cardboard	0	0.00	0	\$0.00	\$0.00	\$55.00	\$	205.00	\$	80.00
	Mixed Paper	ŏ	0.00	ŏ	\$0.00	\$0.00	\$10.00	\$	115.00	\$	35.00
October	PET	õ	0.00	ŏ	\$0.00	\$0.00	\$240.00	\$	560.00	\$	140.00
	Alum	ō	0.00	ō	\$0.00	\$0.00	\$1,400.00	ŝ	1,720.00	\$	980.00
	totals	0	0.00	0	\$0.00	+	<i>, _,</i>	т	-,	т	
	Cardboard	0	0.00	0	\$0.00	\$0.00	\$45.00	\$	195.00	\$	80.00
	Mixed Paper	0	0.00	0	\$0.00	\$0.00	\$10.00	\$	105.00	\$	40.00
November	PET	0	0.00	0	\$0.00	\$0.00	\$190.00	\$	495.00	\$	160.00
	Alum	0	0.00	0	\$0.00	\$0.00	\$1,400.00	\$	1,720.00	\$	940.00
2	totals	0	0.00	0	\$0.00						
	Cardboard	0	0.00	0	\$0.00	\$0.00	\$45.00	\$	180.00	\$	90.00
	Mixed Paper	0	0.00	0	\$0.00	\$0.00	\$10.00	\$	95.00	\$	45.00
December	PET	0	0.00	0	\$0.00	\$0.00	\$270.00	\$	360.00	\$	160.00
	Alum	0	0.00	0	\$0.00	\$0.00	\$1,400.00	\$	1,580.00	\$	1,040.00
	totals	0	0.00	0	\$0.00						
	Totals	Loads <i>36</i>	Tons <i>146.30</i>	Pounds 290,600	\$\$\$\$ <i>\$7,855.90</i>						
		-				2023	2022		2021		2020
		Loads	Tons	Pounds		Avg \$ Year	Avg \$ Year	A	vg \$ Year	A	vg \$ Year
	Cardboard	34	142.94	285,880	\$6,432.30	\$45.00	\$127.08	5	\$147.92		\$81.25
	Mixed Paper	1	2.36	4,720	\$23.60	\$10.00	\$59.17		\$74.58		\$23.33
	PET	0	0.00	0	\$0.00	\$240.00	\$514.17		\$395.42		191.67
	Alum	1	1.00	2,000	\$1,400.00	\$1,400.00	\$1,505.83	\$	1,428.33	4	881.67

January 2023

TARGET RECYCLING AT SCHOOL MONTHLY REPORT

WWW.DWSWA.ORG 706-278-5001 **Target Recycling**, managed by the Dalton-Whitfield Solid Waste Authority's Recycling Center in Dalton, provides collection of recyclables at no charge to local businesses and schools interested in recycling. Recycling collection saves local school districts hundreds of dollars in waste collection fees each month.

Overall Recycling Rates Top Five Schools for January 2023

During the month of January 2023 all of the schools recycling with Target Recycling collected a total of 48,680 pounds of recyclable materials for a recycling rate of 2.3 pounds per student.

That saves approximately 414 trees! The weight in quarters would be worth \$973,584.78!

	School	Quantity	Per-Capita
School	Pop.	(lbs)	(Ib/student)
Learning Tree Elem. School Private	79	1,170	14.8
New Hope Middle School	821	6,370	7.8
Tunnel Hill Elementary School	302	1,270	4.2
Dalton High School	1,394	5,240	3.8
Valley Point Elem. School	478	1,790	3.7
Total	3,074	15,840	5.2

Recycling Rates are calculated by dividing the number of students at the school by the weight (in pounds) of the recyclables collected during a one-month period.

* If there is an error in student population count for your school please call us to update the report at 706-278-5001.

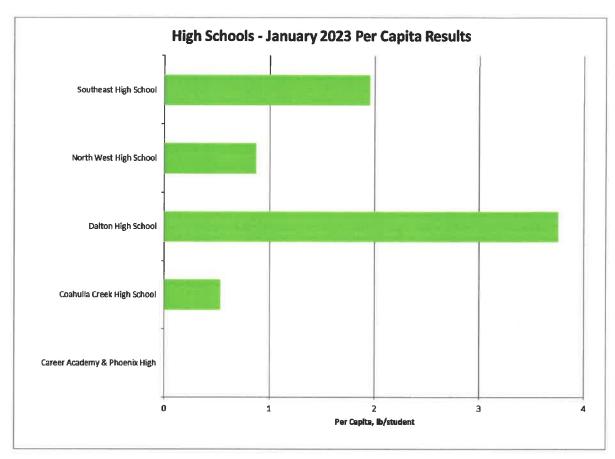
Individual School Recycling Rates

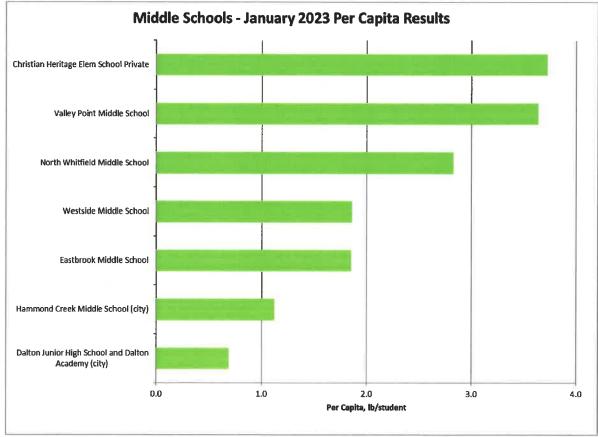
Ligh Cohoola	School	Total	Per-Capita
High Schools	Population	Pounds	(lb/student)
Career Academy & Phoenix High	1244	0	0.0
Coahulla Creek High School	751	400	0.5
Dalton High School	1394	5240	3.8
North West High School	1496	1310	0.9
Southeast High School	1006	1970	2.0
Totals	5,891	8,920	1.5

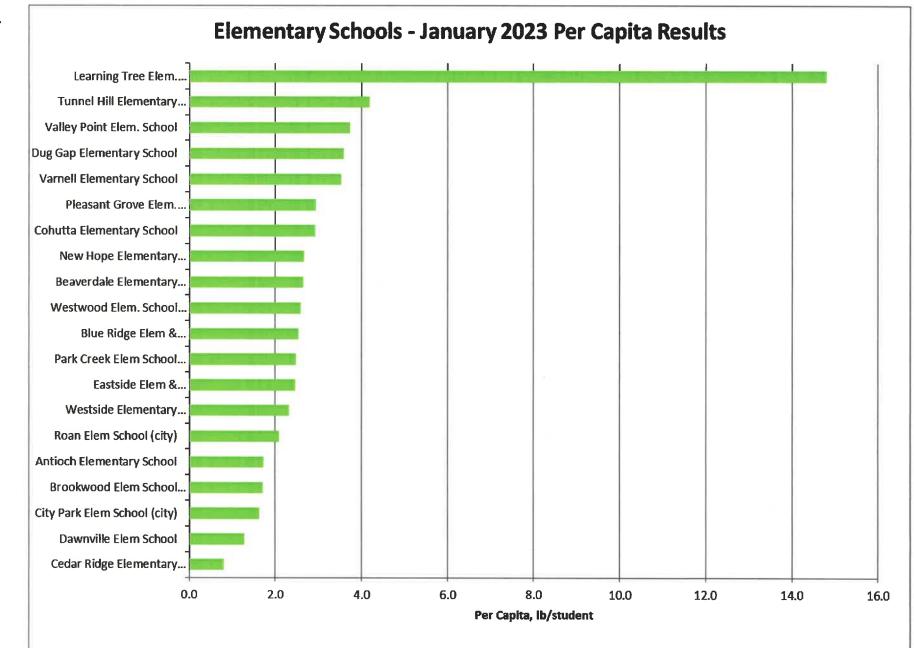
Target Recycling at School takes the collection program a step further by providing a complimentary Environmental Education program that teaches student to be more environmentally friendly.

Middle Schools	School	Total	Per-Capita
Mildule Schools	Population	Pounds	(lb/student)
Christian Heritage Elem School Private	354	1320	3.7
Dalton Junior High School and Dalton Academy	1551	1070	0.7
Eastbrook Middle School	669	1240	1.9
Hammond Creek Middle School (city)	1085	1220	1.1
New Hope Middle School	821	6370	7.8
North Whitfield Middle School	453	1280	2.8
Valley Point Middle School	401	1460	3.6
Westside Middle School	1085	2020	1.9
Totals	6,419	15,980	2.5

Elementary Schools	School Population	Total Pounds	Per-Capita (lb/student)
Antioch Elementary School	455	790	1.7
Beaverdale Elementary School	428	1140	2.7
Blue Ridge Elem & Northstar School (city)	652	1660	2.5
Brookwood Elem School (city)	717	1240	1.7
Cedar Ridge Elementary School	378	310	0.8
City Park Elem School (city)	689	1130	1.6
Cohutta Elementary School	321	940	2.9
Dawnville Elem School	419	540	1.3
Dug Gap Elementary School	370	1330	3.6
Eastside Elem & Crossroads Academy School	547	1350	2.5
Learning Tree Elem. School Private	79	1170	14.8
New Hope Elementary School	515	1380	2.7
Park Creek Elem School (city)	578	1440	2.5
Pleasant Grove Elem. School	444	1310	3.0
Roan Elem School (city)	420	880	2.1
Tunnel Hill Elementary School	302	1270	4.2
Valley Point Elem. School	478	1790	3.7
Varnell Elementary School	367	1300	3.5
Westside Elementary School	561	1310	2.3
Westwood Elem. School (city)	576	1500	2.6
Totals	9,296	23,780	2.6





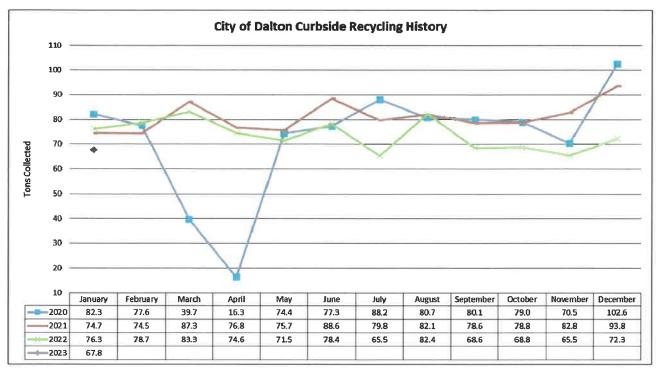


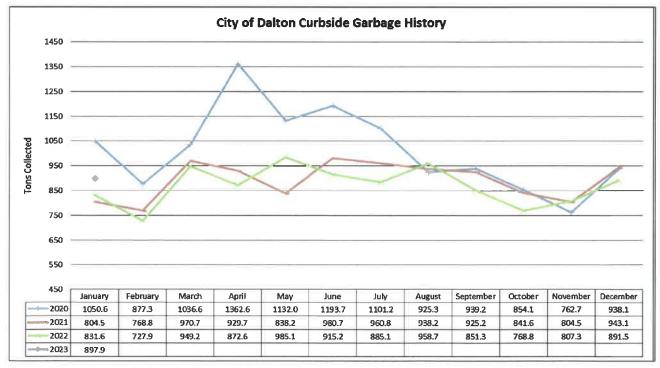
City of Dalton Curbside Recycling Report – January 2023

Prepared by the Dalton-Whitfield Regional Solid Waste Management Authority | www.DWSWA.org

The City of Dalton Curbside Recycling Program collected 67.8 tons (135,780 lbs.) of recyclables in January 2023. It is a 12.5% decrease compared to January 2022 when 76.3 tons were collected. 67.8 tons saves 113 cubic yards of landfill space. 897.9 tons (1,795,780 lbs.) of garbage was disposed of in January 2023 by the City of Dalton. It is an increase of 8.0%

compared to 831.6 tons collected in January 2022. The waste diversion rate for January 2023 is 7.02%. The Dalton-Whitfield Solid Waste Authority has credited the City of Dalton Public Works Department \$2,034.60 for the revenue sharing of recyclables received in January 2023.

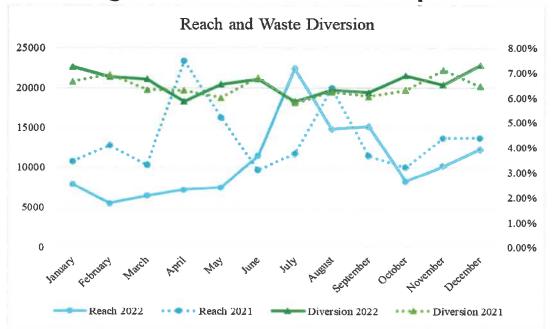






Communication, Education, Marketing Report Tours and Outreach

Marketing and Waste Diversion Comparison



	Jan-22	Feb-22	Mar-22	Apr-22	May-22	Jun-22	Jul-22	Aug-22	Sep-22	Oct-22	Nov-22	Dec-22
Diversion Rate	8.36%	8.14%	7.89%	6.99%	7.76%	6.76%	5.87%	7.38%	7.15%	7.90%	7.66%	8.59%
Curbside Diversion	8.40%	8.83%	8.25%	7.63%	8.28%	8.29%	7.68%	7.91%	7.46%	8.21%	7.5%	7.5%
Total Recycling	326.87	303.015	316.83	310.47	327.08	315.82	263.04	330.23	277.25	292.66	294.21	312.67
Total Reach	7920	5543	6508	7246	7514	11508	22413	14885	15163	8307	10201	12321
Total Engagement	872	317	286	767	655	938	1554	611	590	622	544	384

Website

	2022	2021	2020	2019	2018	2017
Users	31,532	33,480	37,079	28,304	21,659	15,987
Sessions	26,695	35,868	43,528	33,877	26,515	19,688
Page Views	45,866	52,335	61,946	50,036	42,724	33,377

Social Media Following

Email Campaigns

Platform	2022	2021	2020		
riacionii	Followers	Followers	Followers		
Facebook:					
Recycling	642	634	605		
Ben					
Facebook:	1,764	1,561	1,382		
KDWB	1,704	1,501	1,502		
Facebook:	150	128	91		
DWSWA	150	120	71		
Instagram:					
Recycling	223	216	196		
Ben					
Instagram:	1017	980	794		
KDWB	1017	900	/94		
Total	3,796	3,519	3,068		

Audience	2022 Subscribers	2021 Subscribers	2020 Subscribers
Target School Recycling	958	1,081	778
KDWB	183	152	136
DWSWA	367	350	319
Total	1,508	1,583	1,233

Press & Coverage:

DWSWA | 26 Recycle and Reuse Articles

DWSWA | Daily Citizen Road-E-O and Landfill Expansion Features

KDWB | Keep America Beautiful Affiliate of the Month

KDWB | Northwest Georgia Radio Ads

KDWB | News Channel 9 feature

CONVENIENCE CENTERS -- VOLUNTARY DROP-OFF RECYCLING 2022

	1st Quarter	2nd Quarter	3rd Quarter	4th Quarter	YTD	
McGaughey Chapel						
Recycled (Tons)	40	43	34	42	159	Т
Landfill (Tons)	571	605	603	602	2381	Т
Percentage Recycled	7%	7%	5%	7%	6%	7%
MLK Recycled (Tons)	71	79	76	72	298	Тт.
Landfill (Tons)	1031	1067	1050			
				1053	4201	
Percentage Recycled	6%	7%	7%	6%	7%]%
Old Dixie						
Recycled (Tons)	51	46	42	40	180	Т
Landfill (Tons)	1215	1488	1311	881	4894	1т,
Percentage Recycled	4%	3%	3%	4%	4%	1%
Westside						
Recycled (Tons)	39	40	37	46	163	Т
Landfill (Tons)	488	508	497	479	1972]те
Percentage Recycled	7%	7%	7%	9%	8%	1%
TOTALS						
Recycled (Tons)	202	208	189	201	799	Т
Landfill (Tons)	3306	3668	3460	3014	13448]те
Percentage Recycled	6%	5%	5%	6%	6%]%
Airspace Saved - CY	311	320	290	309	1230	
Avoided Disposal Cost	\$5,608.14	\$5,772.00	\$5,233.93	\$5,571.23	\$22,185.29	